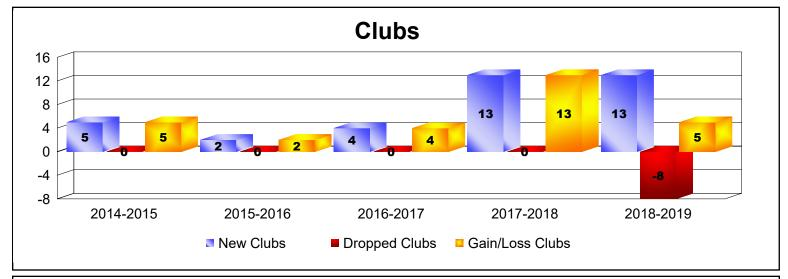
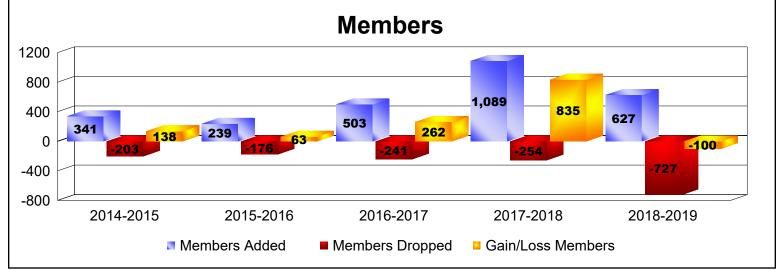
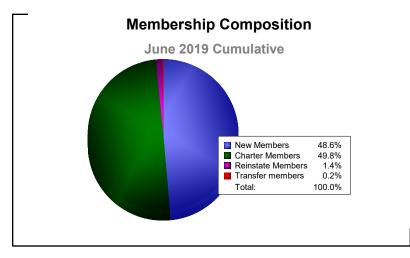
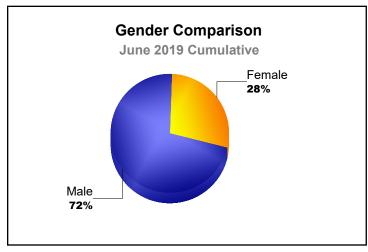
District 322 D As of June 2019 Cumulative

Year	New Clubs	Dropped Clubs	Gain/ Loss Clubs	New Members	Charter Members	Reinstate Members	Transfer Members	Total Member Added	Total Members Dropped	Gain/ Loss Members
2014-2015	5	0	5	175	160	5	1	341	-203	138
2015-2016	2	0	2	139	95	5	0	239	-176	63
2016-2017	4	0	4	372	116	12	3	503	-241	262
2017-2018	13	0	13	687	394	8	0	1089	-254	835
2018-2019	13	-8	5	305	312	9	1	627	-727	-100
Average	7	-2	6	336	215	8	1	560	-320	240









MBR0065 Page 1 of 1 10/23/2019 1:29:21PM